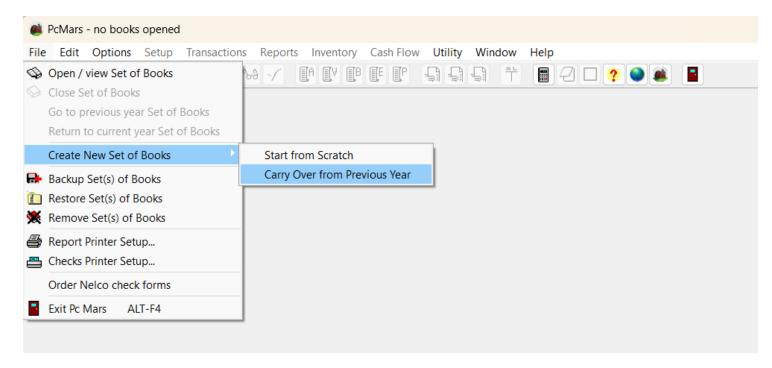
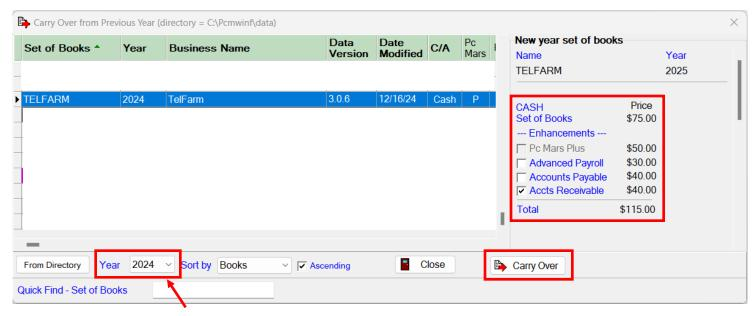
Starting a new year in Pc Mars

There is no disk or anything special to start a new year in Pc Mars. You simply have to create a new set of books for 2025.

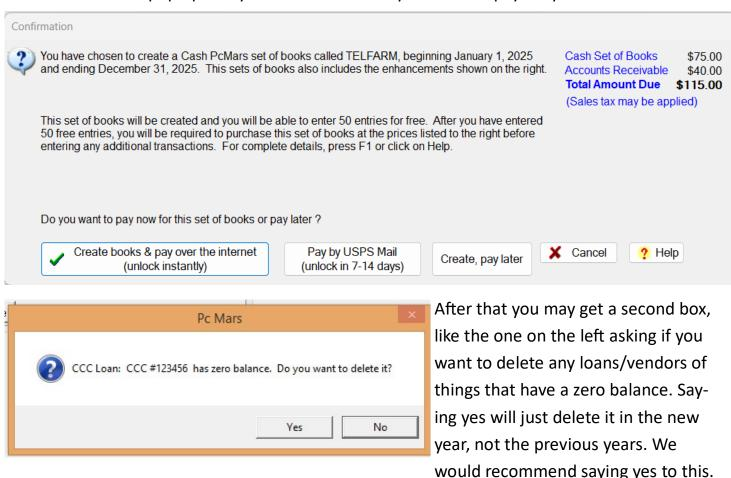


Start by clicking on the word "file" and then go down to "create new set of books" then scroll over to "carry over from previous year" and click on that. You may be prompted to close the data set first. If so, click on close data set. Then the window below will pop up. This is where you select which set of books you want to carry over. (You may only have 1 set of books. If you have multiple sets of books, you will have to repeat this process for each set.) Once it has been selected, you can turn any enhancements on or off at this time. Then you click on "carry over."



Make sure this says 2024 or all

Then this box will pop up and you can choose how you'd like to pay for your books.



After you've created your 2025 books, you still have the ability to make changes to 2024. If you do make changes, the next time you go into the 2025 books, you will likely see this message below, asking about updating previous year balances to the current year. We would recommend saying yes to this, as it will update bank balances, loan balances, etc.

